// NO.24-010 | 03/2024

# DISCUSSION PAPER

// KATRIN HUSSINGER AND LORENZO PALLADINI

Information Accessibility and Knowledge Creation: The Impact of Google's Withdrawal From China on Scientific Research





# Information Accessibility and Knowledge Creation: The Impact of Google's Withdrawal from China on Scientific Research

Katrin Hussinger a,b,c and Lorenzo Palladini a\*

# January 2024

# This paper is forthcoming in Industry & Innovation

#### **Abstract**

How important is Google for scientific research? This paper exploits the exogenous shock represented by Google's sudden withdrawal of its services from mainland China to assess the importance of access to information for the knowledge production function of scientific scholars in the field of economics. For economists, a type of scholar with a simple knowledge production function, results from difference-in-difference analyses, which compare their scientific output to scholars located in the neighboring regions, show that the scientific productivity declines by about 28% in volume and 30% in terms of citations. These results are consistent with the view that information accessibility is an important driver of scientific progress. Considering that the negative effect of the shock is stronger for top scholars located in China, Google's sudden exit bears the risk that researchers lose touch with the research frontier and persistently lag behind their foreign peers.

**Keywords**: information accessibility; academic publications; knowledge production; Google; China

JEL: D83, L86,

a University of Luxembourg (Luxembourg, katrin.hussinger@uni.lu); b K.U. Leuven (Belgium); c Centre for European Economic Research (ZEW), Mannheim (Germany)

<sup>\*</sup>Lorenzo Palladini, University of Luxembourg, 6 Rue Richard Coudehove-Kalergi, 1359, Luxembourg, Luxembourg, E-mail: lorenzo.palladini@uni.lu, Phone: +352 4666 44 6404

#### 1. Introduction

Since Google entered mainland China in 2006, its share of the search engine market of mainland China<sup>1</sup> rapidly increased to 40.08% by the end of 2009.<sup>2</sup> Together with the Chinese firm Baidu, which offers a similar service portfolio and held a market share of 58.47%,<sup>3</sup> Google effectively became part of a duopoly (Kong et al., 2022). Google was, hence, a main source of information in China, especially of information from foreign countries (Kong et al., 2022; Wang, Yu, and Zhang, 2020). Like any search engine provider operating in China, Google was obliged to follow the strict censorship guidelines imposed by the Chinese government, but, in January 2010, Google decided to discontinue the censoring of search results on its China search page (Google.cn).<sup>4</sup> This decision rapidly escalated in a sudden and unannounced withdrawal of some Google services from China, leaving millions of users without access to the world's top search engine overnight. From the 30<sup>th</sup> of June 2010 onwards, users in China could not access some of the main Google services anymore (Roberts, 2014; Quinn, 2012; The Official Google Search Blog, 2012; Xu, Xuan, and Zheng, 2021; Kong et al., 2022).<sup>5</sup>

<sup>&</sup>lt;sup>1</sup> Hereafter, we refer to mainland China simply as 'China'.

<sup>&</sup>lt;sup>2</sup> https://gs.statcounter.com/search-engine-market-share/all/china/#quarterly-200901-201601

<sup>&</sup>lt;sup>3</sup> https://gs.statcounter.com/search-engine-market-share/all/china/#quarterly-200901-201601

<sup>&</sup>lt;sup>4</sup> In January 2010, following a major cyber-attack on Google, originating from China, it has been uncovered that accounts of dozens of human rights activists connected with China were being routinely hacked. This, 'combined with attempts over the last year to further limit free speech on the web in China including the persistent blocking of websites such as Facebook, Twitter, YouTube, Google Docs and Blogger' (Drummond, 2010), led Google to discontinue its censoring activities on search results from Google.cn.

Towards the end of March 2010, frictions between the Chinese Communist Party (CCP) and Google's executives due to censorship issues and hacking attempts led Google to withdraw its search engine from China, meaning that Google.cn was not working anymore. Google users' search requests, after the 23<sup>rd</sup> of March 2010, were redirected to Google's Hong Kong servers, but, as Kong et al. (2022, p. 5) points out: "[t]he Chinese government criticized Google's withdrawal as unfriendly and irresponsible and blocked Google's Hong Kong search website and its search websites in all other languages on March 30, 2010. Google then stopped redirecting visits to its Chinese search website to its Hong Kong website starting from June 30, 2010 (Cheng, 2010). From there on, accessing search results via Google has become excessively difficult from mainland China". The initial redirection to the Hong Kong servers was applied only to Google Search, Google News, and Google Images, while other specialized services of Google, such as Google Maps, Google Music, and Google Shopping, remained available in China and were shut down from 2012 onward. While scholars like Zheng and Wang (2020) focus on 2014 as the year of the 'shock' since this is the date in which all of the services offered by Google were unavailable in China, we, in the spirit of Kong et al. (2022) and Xu et al. (2021), use the year 2010 as the relevant year of the 'shock', i.e., when Google's search engine became unavailable in China. We do so because at that time Google search engine was the essential service to

In this paper, we investigate the effect of Google's sudden exit from China on the scientific research output of scholars in the field of economics located in China. Access to information in the form of books and research material has been shown to be crucial for the generation of new knowledge (Furman and Stern, 2011; McCabe and Snyder, 2015; Waldinger, 2016; Berkes and Nencka, 2019; Mueller-Langer, Scheufen, and Waelbroeck, 2020; Furman, Jensen, and Murray, 2012; Biasi and Moser, 2021; European Commission, 2012). A lack of access or high accessibility costs can, hence, be a key barrier to new discoveries and knowledge creation. Not surprisingly, information and communication technologies have been shown to enhance science production by increasing the availability of information and, hence, reducing search costs (Agrawal and Goldfarb, 2008; Ding et al., 2010; Winkler, Levin, and Stephan, 2010; Kim, Morse, and Zingales, 2009). While the withdrawal of Google's services from China does not completely shut down access to information for academic scholars, it surely leads to an increase in their search costs. Affected scholars are, therefore, still able to access information, but the lengthier research process generates a slowdown of their knowledge production and, hence, their short-term publication outcome. 8 Google's sudden exit from China, therefore, bears the risk that researchers located in China lose touch with the research frontier and persistently lag behind their foreign peers.

Using Google's exit from China to assess the effect of barriers to information accessibility on scientific research has several advantages that address common challenges for

\_\_\_

access information about science as Google Scholar was still underdeveloped and underfeatured as compared to its current version.

<sup>&</sup>lt;sup>6</sup> Note that we do not specifically refer to Google scholar.

<sup>&</sup>lt;sup>7</sup> In fact, for quite some time "there is growing evidence that both novice and experienced searchers are increasingly using simple single text box search interfaces such as those provided by search engines like Google (http://google.com)" (Hemminger et al., 2007, p. 2214).

<sup>8</sup> A scholar affected by the withdrawal of Google can still have access to specific websites. Without a centralized platform such as Google search, however, the researcher would either need to know the exact source of the piece of information she is looking for or would have to invest a significantly larger amount of time to look for it (compared to accessing it through Google search). This would lead to a delay of her publications.

causal estimation. First, Google's exit was exogenous to science production and unexpected as it was the result of a rapid escalation of political tensions between the Chinese leadership and Google (Zheng and Wang, 2020; Xu, Xuan, and Zheng, 2021; Kong et al., 2022). Second, Google was, at the time of the sudden withdrawal of its services, one of the main sources of knowledge for China (Kong et al., 2022; Wang, Yu, and Zhang, 2020) and its scientists (Qiu, 2010).

Our empirical analysis focuses on the field of economics following prior studies such as Kim et al. (2009), McCabe and Snyder (2015), Liang, Gu, and Nyland (2022), and Piracha et al. (2022). Economics is a research field with a simple knowledge production function as it does not rely on material and expensive specialized equipment (Stephan and Levin, 1992). In addition, new insights are published almost exclusively in scientific journals rather than in books and conference proceedings which are often not well covered in bibliometric databases (e.g., Michels and Fu, 2014). Hence, an estimated effect of the sudden decrease in information accessibility on scientific output is less likely to be confounded by other effects resulting from the knowledge generating process or the publication strategy of the field.

To derive causal results, we use a Difference-in-Difference (DiD) approach employing a control group of researchers located in Taiwan and Hong Kong following Zheng and Wang (2020) who argue for a control group that is culturally, economically, and geographically closely related to China. Our results show that researchers in the field of economics affiliated with Chinese institutions experience a significant decline in both their research output quantity and impact as measured by citations received by the future literature. The magnitude is about 28% for co-author weighted publications and 30% for co-author weighted citations.

We explore the proposed underlying mechanism of information accessibility further and show that the productivity and impact of those scholars located in China who work with foreign co-authors are less affected by Google's exit. These scholars can use their interpersonal networks as a channel for knowledge access (Singh, 2005; Mohnen, 2022). The publication output and impact of these scholars decreases by smaller shares of 20% and 22%, respectively, supporting that the mechanism of knowledge accessibility is responsible for the decline in publication output after Google's withdrawal.

In further analysis, we find that the effect in terms of quantity and impact is stronger for those scholars with the highest impact as measured by their citation stock over publication stock before Google's withdrawal. The publication output and impact of the top 25% scholars decrease by 39.5% and 37.5%, respectively, while the publication output of the scholars at the bottom of the impact distribution decreases by 20%. There is no significant effect for the scholars at the bottom of the impact distribution in terms of impact. The large effects on the top scholars raise concerns about the ability of China to stay in touch with the research frontier in the medium and long run with potentially harmful implications for economic growth (Griliches, 1992; Jaffe, 1989). Also, we find no significant differences in the negative effect of the shock on treated scholars affiliated with both top and less renowned universities.

While our study is limited to the field of economic research, we make several contributions to the literature. First, our work adds to our understanding of the determinants of knowledge creation (Stephan and Levin, 1992; Stephan, 1996, for an overview) and more specifically of the role of information and communication technology in knowledge creation (Agrawal and Goldfarb, 2008; Ding et al., 2010). Prior studies have shown that access to network technology (Agrawal and Goldfarb, 2008; Ding et al., 2010, for the case of BITNET)

eases information accessibility and facilitates the knowledge production of scientists. Here, we focus on Google as a general search engine and complement prior findings for different technologies. Second, we contribute to recent literature that focuses on positive information shocks such as the availability of access to libraries (Berkes and Nencka, 2019; Furman et al., 2012; Biasi and Moser, 2021), of research resources (Furman and Stern, 2011) and of online access to scientific journals (McCabe and Snyder, 2015; Mueller-Langer et al., 2020), and their impact on knowledge creation. We differ from these studies in two ways. On the one hand, these studies focus on the access to prior scientific knowledge available in the form of books, journals, and research resources while we focus on the access to a search engine that covers a much broader scope of information. On the other hand, we explore a negative shock to information availability to assess the effects on science production while prior studies focus on positive shocks to information availability. We cannot assume that positive and negative shocks have a symmetric effect since this is rarely the case in reality (see, for instance, the large literature on asymmetric investor reactions in financial markets, e.g., Kuhnen, 2015; Kluger and Wyatt, 2005, or, a very different example, the asymmetric responses of individuals to positive and negative feedback about their intelligence and beauty, Eil and Rao, 2011).

Third, our finding that scholars can use their interpersonal networks as a channel for knowledge access (Singh, 2005; Mohnen, 2022) contributes to the large literature on academic networks (e.g. Beaver and Rosen, 1978; Wuchty et al., 2007; Greene, 2007; Fanelli and Lariviere, 2016) and, in particular, to the smaller literature on informal links between researchers (Laband and Tollison, 2000; Brown, 2005; Oettl, 2012; Rose and George, 2021). Prior studies define informal links between researchers as providing feedback visible in the acknowledgment of the paper (Laband and Tollison, 2000; Rose and George, 2021) or through presentations

(Laband and Tollison, 2000; Oettl, 2012; Brown, 2005) and show that these informal collaborations increase citations. We provide suggestive evidence for co-author networks facilitating access to knowledge beyond joined projects which leads to a lower drop in scientific productivity and citations in the presence of an information shock.

Lastly, we add to the developing literature that focuses on the implications of Google's withdrawal from China. These include a higher stock crash risk for firms (Xu, Xuan, and Zheng, 2021) and a decrease in corporate innovation (Kong et al., 2022; Zheng and Wang, 2020). Differently from these prior studies, our focus is on the scientific rather than on the corporate sector.

# 2. Background

The well-known cumulative nature of science requires research to evolve along specific lines where scientists build on and advance prior insights (Merton, 1973; Mokyr, 2002; Azoulay et al., 2015). Having access to the most recent worldwide developments in the respective research field is, hence, crucial for the generation of new state-of-the-art knowledge (Berkes and Nencka, 2019; Furman et al., 2012; European Commission, 2012). Further, the nature of competition in science is a winner-takes-all game that promises high reputation gains, lucrative job, and research opportunities for the winner, i.e., the first to make a discovery, while the second to finish the race often leaves empty-handed (Merton, 1973). This implies that the distribution of publications and citations at the individual level is extremely skewed (Lotka, 1926; Price, 1963) and only a minority of scientists are able to contribute to the advancement of science (Cole and Cole, 1972; Partha and David, 1994). The nature of competition in science emphasizes the crucial importance of speedy access to recent information.

As scientific research becomes increasingly complex and multidisciplinary over time (Jones, 2009; Wuchty et al., 2007), scientists' costs of staying up to date with the latest discoveries in their research field increased tremendously over the past decades. Information and communication technologies have been shown to be crucial factors in today's knowledge production function as they increase the availability of information and reduce search costs (Agrawal and Goldfarb, 2008; Ding et al., 2010; Winkler et al., 2010; Kim et al., 2009). Agrawal and Goldfarb (2008) and Ding et al. (2010), for instance, show how access to BITNET facilitated collaboration between scientists and enhanced knowledge production. McCabe and Snyder (2015) and Mueller-Langer et al. (2020) show how online access to scientific journals improves citation rates and the creation of new scientific results in both developed and developing countries.

Here, we focus on Google and its search engine as an alternative technology that facilitates information access and reduces search costs (Zheng and Wang, 2020; Xu, Xuan, and Zheng, 2021; Kong et al., 2022). Google's services have been shown to be crucial for corporate China by facilitating the development of novel technologies (Zheng and Wang, 2020; Kong et al., 2022) and preventing investor overreactions leading to stock crashes in Chinese businesses (Xu, Xuan, and Zheng, 2021). The importance of Google was not less significant for the academic sector. After Google's exit, visits to Wiley Online Library from Google dropped by around 30%, and from Google Scholar by around 15% (Eassom, 2016). According to a survey of almost 800 Chinese researchers conducted by Nature just before Google's withdrawal, more than 80% of the respondents used Google's search engine to find academic papers, close to 60% to get information about scientific discoveries or other scientists' research programs, and one-third of the survey respondents made use of Google's products to find science-policy and funding

news (Qiu, 2010). This evidence highlights how important information is at all stages of the research process, from searching for input and defining a research project to access to funding. Google's withdrawal from China, hence, significantly increased the barriers to access information for scientists located in China and they could hardly find alternatives, such as Virtual Private Networks (VPNs) <sup>9</sup> or mirror platforms<sup>10</sup>, to overcome the search hurdle (Lu et al., 2017).<sup>11</sup>

In this article, we, therefore, ask the question of whether and to what extent the scientific output of scholars located in China is negatively affected by Google's withdrawal of its services. We expect a negative effect since access to information and prior knowledge is one key ingredient of the knowledge production function (Stephan and Levin, 1992; Ding et al., 2010). The limited accessibility of information is expected to affect both publication outcome and impact. The underlying mechanisms are different though. Regarding publications, treated scholars may publish less due to a more difficult access to information and higher search costs. Regarding citations, treated scholars may receive fewer citations per publication due to a lower "quality" of their work. Not having readily access to the most recent scientific advances implies that their research is not as close to the knowledge frontier as other articles. The resulting restricted novelty of the publications leads to fewer citations. Overall, difficulties to stay in touch with the research frontier delay the scientists and make them less likely to win the race for

\_

<sup>&</sup>lt;sup>9</sup> As noted by Jennings (2010), "[t]he rise of VPNs comes as China defends its curbs on the internet after the world's biggest search engine provider, Google Inc., threatened to shut down its Chinese Google.cn site over censorship and a severe hacking attack". This means that VPNs in China back in 2010 were not a main instrument to circumvent the GFC. In addition, there is evidence that the Chinese government was strongly against VPNs already back in 2011 with users reporting unstable connections when trying to access foreign websites. All the above evidence points to the fact that VPNs back in 2010 were not able to provide scholars with stable access to information.

Mirror platforms, such as 'scholar.glgoo', aim at mirroring existing but inaccessible websites due to the Chinese internet censorship. Such platforms were not available around the 2010 shock year (https://web.archive.org/web/2023000000000\*/https://scholar.glgoo.org/).

Lu et al. (2017) surveyed 371 faculty members and students at Tsinghua University, one of the top academic institutions in China, in 2015, on whether and how they can bypass the Great Firewall of China (GFC). Even though 26% of the respondents claimed that they can regularly bypass the Great Firewall through VPNs, none of the commonly adopted solutions have provided satisfactory user experiences.

priority. This should be directly reflected in a lower publication output. In addition, Google's search engine was especially important in China for accessing foreign information (Kong et al., 2022). Baidu's search engine, in contrast, ranks local search results, i.e. search results in Chinese language, with higher priority than foreign information (Yi, 2014). Google has therefore a comparative advantage in nonlocal information search and its exit enforced a tendency to source more local information (Zheng and Wang, 2020). While local search can be more efficient for some topics, it may lead to a 'local search trap' resulting in rather incremental improvements to the state of the art (Laursen, 2012; Wagner et al., 2014; Zheng and Wang, 2020). Distant search, in contrast, tends to be explorative in nature and stimulates the arrival of novel ideas so that it increases the chances of breakthrough inventions (Arts and Fleming, 2018). The difficulties in engaging in distant searches and the resulting decrease in novelty should be reflected in a decline in the impact of the scientific publications that scholars located in China publish after Google's withdrawal. Chinese publications after Google's exit are expected to be used to a lesser extent as building blocks for future research. In summary, we expect that the publication volume and impact of scholars located in China drops after Google's exit from China.

# 3. Method

To analyze the effect of the sudden withdrawal of Google from China on the publication volume and impact of scholars located in China, we employ DiD methods. Our treatment group consists

\_

<sup>&</sup>lt;sup>12</sup> In addition, (1) Baidu mixes and prioritizes a large proportion of advertisements in its search results (Yi, 2014) while Google displays paid search results separately leading to a low overlap and little ranking similarity in the search results between the two search engines (Jiang 2014a, b); (2) the quality of search results in Baidu was even poorer back in the years around 2010 (CNNIC 2011), in fact 44% of the respondents to the Annual national survey on search engines in China conducted by the China Internet Network Information Center (CNNIC) criticized Baidu for 'garbage information and bad links' (Kong et al., 2022, p.5); and (3) Google appeared to continue providing uncensored search results from foreign websites despite the agreement with the Chinese government (Thompson, 2006; Xu et al., 2021; Wilson et al., 2007; Lau, 2010; Kong et al., 2022), hence providing higher-quality search results to users' requests.

of authors who were only affiliated with one or more universities in China before and after Google's withdrawal.<sup>13</sup> The control group consists of scholars that were affiliated with one or more universities in Hong Kong or Taiwan before and after 2010 following Zheng and Wang (2020) who recommend using a control group that is culturally, economically, and geographically closely related to China. We believe that scholars affiliated in Hong Kong and Taiwan are a suitable control group for the following reasons: (1) in China, Hong Kong, and Taiwan, scholars are influenced by Chinese culture, history, and politics and they all face similar political and cultural pressures; (2) scholars in China, Hong Kong, and Taiwan had limited access to research funding and resources as compared to scholars in the U.S. and Europe (back in the years around the shock); (3) scholars in China, Hong Kong, and Taiwan are more likely to engage between themselves due to geographical proximity which is likely to affect their research visions and approaches; and (4) researchers in China, Hong Kong, and Taiwan speak the same language.

We estimate an equation of the form:

Publications<sub>it</sub> = 
$$f(\beta_1 \text{Treat}_i * \text{Post}_t + \delta \Gamma_i + \varphi_t) + \epsilon_{it}$$
 (1)

where  $Publications_{it}$  represents different dependent variables that capture the publication output and impact of author i in year t. Those are the publication count, the fractional publication count, the citation count, the fractional citation count, and citations divided by publications in year t. As the dependent variables tend to follow a count distribution, we estimate the model as a Poisson model.

<sup>13</sup> To obtain a clean setup for this study, we do not allow scholars in the treated group to be affiliated with institutions outside of China. That is, if a scholar is affiliated both in China and outside of China, she is not included in our treated group as we would not have information on her physical location. In fact, when analyzing the impact of the shock on scholars with double affiliations, we do not find any significant effect.

The variable  $Treat_i$  is a binary variable that indicates whether a scholar belongs to the treatment group or the control group. Note that the affiliation with the treatment or control group  $(Treat_i)$  is time-invariant and, hence, included in the author's fixed effect  $(\Gamma_i)$ .  $\Gamma_i$  controls for inherent differences between researchers caused by unobservable factors such as talent or ability in the form of researcher fixed effects. To show the robustness of our results, we also present specifications without fixed effects where we estimate a potential effect for the systematic difference between treatment and control groups and allow for control variables in the Appendix.

The variable  $Post_t$  is a binary variable that takes the value one from the year after Google's withdrawal from China, 2011, onwards.  $\varphi_t$  captures common time trends through a set of year dummies. The main result of the model is provided by the coefficient  $\beta_1$ , which captures the average difference in the change of publication output between treatment and control observations after Google's withdrawal. If scientists in the treatment group experience a decline in publications after having a more restricted access to information, while scientists in the control group do not,  $\beta_1$  shows a negative and significant effect.

### 4. Data, Variables, and Descriptive Statistics

#### Data

To investigate the effect of Google's withdrawal of its services from China on scientific productivity, we retrieve scholarly publication from English language journals and citation data for researchers in China, Taiwan, and Hong Kong for the time period 1995-2019 from Scopus. Scopus has been found to outperform its competitor World of Science in terms of coverage (Aksnes and Sivertsen, 2019), especially in the field of economics research (Bosman et al.,

2006). With our choice of research field, we follow prior studies such as Kim et al. (2009), McCabe and Snyder (2015), Liang, Gu, and Nyland (2022), and Piracha et al. (2022) which also based their empirical analyses on data for scholars in the field of economics. Studying economics has two important advantages. First, the science production function is relatively simple as it does not rely on material and expensive equipment so that the input factors reduce to effort, skills, and knowledge (Stephan and Levin, 1992; Ding et al., 2010). Second, insights in the field of economics are published almost exclusively in scientific journals rather than in books and conference proceedings which are typically not well covered by publication databases. Hence, an estimated effect of the sudden decrease of information accessibility on scientific output in economics is less likely to be confounded by other effects resulting from the knowledge generating process or the publication strategy of the field.

To arrive at the author level, we aggregate our publication data at the author-year level relying on the Scopus author identifiers (Kawashima and Tomizawa, 2015).<sup>14</sup> This leads to an unbalanced panel that includes the complete publication record of each author from 1995 onwards. Each author enters the database with her first publication and leaves the dataset with the last publication observed in Scopus. Years in which an author has not published are treated as years of zero publications. After some data inspection at the author level, we exclude the earliest and latest years leading to a time window for the analysis of the years 2007-2017.

After excluding authors with missing country information<sup>15</sup> and some further data cleaning<sup>16</sup>, we drop authors with double affiliations in China and elsewhere as we cannot be sure

\_

<sup>&</sup>lt;sup>14</sup> According to Kawashima and Tomizawa (2015) Scopus authors' identifiers are reliable, reaching about 98% in terms of recall and 99% in terms of precision (see also Baas et al., 2020).

<sup>&</sup>lt;sup>15</sup> This affected 1,189 observations of 237 authors.

<sup>&</sup>lt;sup>16</sup> For example, we found that the International Journal of Biological Macromolecules was wrongly assigned to the field of economics and dropped all the misclassified authors (15,942 authors with 24,844 observations) that published in the respective research discipline

about their country of residency. This is crucial because an author with an affiliation in China and the U.S. could be working in the U.S. and, hence, not be affected by the exit of Google from China. In total, we excluded 1,644 authors with affiliations both in China and the rest of the world (7,680 observations) and 725 authors with affiliations both in China and Hong Kong or Taiwan (5,509 observations).

Further, we include only authors who did not change their country of affiliation during our time period of interest. This reflects a conservative approach because we only focus on authors with one affiliation region, i.e. China, HK, and Taiwan, or rest of the world, and, implicitly, we also account for authors that did not change their affiliation before and after 2010, potentially motivated by the restrictions faced in China. At this point, 1,249 authors are excluded. We also only keep authors that have at least one publication before and after 2010 to assure that the treated scholar is part of the same regime in the pre-and post-treatment period so that the performance before and after the shock can be meaningfully compared. In other words, we exclude scholars who might have left or joined Chinese academia for reasons potentially related to the treatment. Here, 39,508 authors are removed.

After cutting some outliers, i.e. the top 1% of the distribution of each dependent variable, our final dataset comprises 16,750 observations at the author-year level which corresponds to 8,653 observations for 1,141 treated authors and 8,097 observations for 1,004 control authors. For a later investigation of the proposed mechanism of information accessibility, we further distinguish between treated authors who collaborated with foreign authors over our sample period and those who did not. 6,188 observations on 769 authors in the treatment group collaborated with foreign scholars.

#### **Variables**

We use five dependent variables to measure the scientific output of our scholars in terms of quantity and impact. Specifically, we use the number of publications and the co-author weighted number of publications, i.e. fractional publications, as simple output indicators. To account for publication impact, we weigh the publications by the citations they receive by future research. We therefore use the number of citations, the fractional citations, and the citations divided by publications per year. The citations are counted as aggregate citations in the publication year (see also Hussinger and Pellens, 2019). Citations are a widely used indicator of the importance of scientists and their scientific findings, showing the extent to which results and insights are used as building blocks for future research.

While our main results employ a lean specification without control variables, we show robustness checks that control for scientists' career age and funding in a regression setting without fixed effects. Career age accounts for the fact that scholars change their level of commitment to publishing as their career progresses (e.g. Stephan and Levin, 1992). The age effect is found to be non-linear showing that scientists' productivity peaks at a certain point in time. Our regressions account for this. Career age is measured as the number of years since the first publication. Access to funding is a means to facilitate productivity (e.g. Salter and Martin, 2001; Hottenrott and Lawson, 2017; Hussinger and Carvalho, 2022). We use information provided by Scopus on whether a publication received any type of funding to generate a dummy that depicts whether a researcher received funding in the year of publication. As funding may influence productivity beyond the funding period (Hussinger and Carvalho, 2022), we use the funding stock as our control variable:

Funding  $stock_{it}$  = Number of articles that received funding<sub>it</sub> + (1- $\delta$ ) Funding  $stock_{it-1}$  (2)

where  $\delta$  is a depreciation rate of 15%. In order to have a meaningful stock measure, we use information from our initial dataset going back until 1995 and assume that *funding stock1994* is equal to 0.

Furthermore, we show the robustness of our results on a sample in which we match treated and control scholars on their citations stock, co-author weighted citations stock, publications stock, co-author weighted publications stock, and funding stock as of 2010. As for the funding stock above, these stocks are a function of the scholars current and previous performances and are calculated according to Eq. 2. Some of these stocks as well as a measure of citations over publications stock (again calculated as in Eq. 2) are used in further robustness checks where we use a synthetic DiD method (Arkhangelsky et al., 2021) and an entropy balancing approach (Hainmueller, 2012).

#### Descriptive evidence and statistics

To allow a first graphical inspection of the sample, Figure 1 shows the effect of Google's exit on our five dependent variables for the treated and control groups. We observe a reduction for all our output measures after Google's withdrawal for the treatment group, while the timeline for the control group seems to be unaffected. This simple descriptive evidence suggests a strong and immediate effect of Google's exit on the scientific output of scholars located in China which then fades out over time.

Figure 1 about here

Table 1 shows some before-after comparisons of the means of the dependent variables for the treated and control groups. We observe that the treated scholars experience a drop in their coauthor weighted publications of 27% and their co-author weighted citation impact of 44%. The

control group, in contrast, sees no change regarding their co-author weighted publications before and after Google's exit from China and a significantly smaller decline of their co-author weighted citation impact of 25%. The changes are statistically significant at the 1% level as t-tests show.

Also the control group suffers a decline in impact of about 25%. This is perfectly in line with the literature which documents a strong increase in the competition among scholar to publish due to significantly lower acceptance rates and number of published articles as well as higher submission rates (see, for example, Larivière, Gingras and Archambault, 2009 or Card and DellaVigna (2013) for top journals in the field of economics). This provides some evidence that even though our sample had to be significantly restricted to a small portion of the population of treated scholars, we still find that the general population trends hold for our sample.

Table 1 about here

#### 5. Results

#### Parallel trends

One of the requirements for deriving causal effects from a DiD analysis is a parallel movement of the dependent variable in the pre-treatment period. Table 2 reports our results from a regression investigating the existence of pre-treatment parallel trends. The specification extends equation (1) in that we interact the year dummies  $(\varphi_t)$  with the treatment indicator  $(Treat_i)$ .

Table 2 about here

17

Table 2 shows that all our dependent variables moved in parallel for the treated and control groups before 2010. Only after Google's exit from China, the interaction terms of the year dummies and the treatment group become significant showing different trajectories for the treatment and control group.

At first glance, it may seem surprising that the effect of the restricted access to information is visible immediately, i.e., in the first year after Google's withdrawal of its services. For a discipline like economics with a lengthy peer-review process, one might expect that the effect would be visible only in later years after the treatment. Recent evidence, however, shows that when considering the globality of the available journals in this field, i.e., top as well as lessrenowned ones, the average length of the review process in economics can be less than a year. Huisman and Smits (2017) report an average of 25 weeks from the submission to the acceptance and Björk and Solomon (2013) report an average of 18 months. In addition, it needs to be considered that the peer review process in economics typically takes several rounds (2.16 according to Huisman and Smits, 2017). The nature of the reviewer comments changes over the different stages of the peer review process though. The first round of comments is the most important one for authors, as it defines how much time is lost in case of a rejection, as well as for academic journals for which the duration of the first-round review stage is an important indicator for journal management quality (Huisman and Smits, 2017; Azar, 2007; Solomon and Bjoerk, 2021). The most important comments are, hence, typically made in the first round. They relate to the core literature of the paper, raise technical issues or suggestions about the data and methods, and request further robustness checks (Allen et al., 2019). Once these key comments are addressed, in later rounds, reviewers tend to make more minor and more general comments which often span beyond the scope of the paper and target issues such as the broader

implications of the study (Allen et al., 2019). Therefore, while robustness checks and comments targeting the core literature that authors receive during the first round of the peer review process can be addressed with limited new information, the papers that are close to publication tend to need more additional information dealing with the comments of a second or third round of the review process. This is reflected in the observed sudden drop in publications right after the shock which to a large extent may present a delay in the revision of second or third-round papers.<sup>17</sup>

#### Main results

Table 3 reports the results of the Poisson regressions for equation (1). It appears that, in line with the descriptive evidence, all our dependent variables are affected by the shock significantly at the 1% significance level. The average treated researcher loses 28% of her co-author weighted publications and 30% of her co-author weighted citations which corresponds to an average decrease of about 0.08 and 2 in fractional publications and citations, respectively. These results are robust if a synthetic difference-in-difference approach (Arkhangelsky et al., 2021) or an entropy balancing approach (Hainmueller, 2012) is used. The results are presented in Tables 8 and 9 in the Appendix.

Table 3 about here

To investigate the immediateness of the effect further, we check the parallel trend only for the top journals in economics, i.e., authors that published in the top journals in economics before 2010. Those journals include: Econometrica, American Economic Review, Journal of Political Economy, Quarterly Journal of Economics, Journal of Finance, Review of Economic Studies, Journal of Financial Economic Journal of Economic Literature, Review of Financial Studies, Journal of Economic Perspectives, American Economic Journal: Macroeconomics, Journal of Accounting and Economics, American Economic Journal: Applied Economics, Review of Economics and Statistics, American Economic Journal: Economic Policy, Journal of Marketing, Journal of Management, Review of Corporate Finance Studies, Journal of Consumer Research, Annual Review of Economics, NBER Macroeconomics Annual, Marketing Science, Journal of Accounting Research, American Economic Journal: Microeconomics. This leaves us with a sample of 309 or 299 observations respectively. Note that all of the authors that publish in top journals have foreign co-authors. We find no effect, which provides some validity to our explanation of the immediateness of the effect which is most likely due to the significantly shorter review process in less-renowned economics journals. The results are available upon request.

# Foreign co-authors as a channel to access information

Above, we report that the publication volume and impact of scholars located in China dropped after Google's withdrawal. The proposed mechanism is a decline in information accessibility. To investigate further whether this mechanism is at work, we distinguish between scholars located in China with and without foreign co-authors during our sample period. Interpersonal networks have been shown to be an important channel for knowledge diffusion (Singh, 2005; Mohnen, 2022) so that we expect that scholars located in China leverage their foreign co-author network to access information in the aftermath of the Google exit.

The regressions presented in Table 4 show the effect for the subsample of the treatment group which consists of scholars located in China with foreign co-authors versus the control group. We find that those scholars who still can access information through their coauthors' network are affected less by Google's exit supporting our proposed mechanism of information accessibility. The average treated researcher with foreign co-authors loses 20% of her co-author weighted publications and 22% of her co-author weighted citations.<sup>18</sup>

Table 4 about here

# A look at the top scholars and top institutions

The decline in publications would be more worrisome if top scholars were affected because only a small fraction of scientists is able to contribute to the advancement of science and because the top scholars are those who are likely to repeat their top performances (Cole and Cole, 1972; Partha and David, 1994; Merton, 1968). Should the top scholars' performance, hence, decline,

\_

<sup>&</sup>lt;sup>18</sup> The parallel assumption holds for this subsample. Results are available upon request.

the threat for China to lose touch with the research frontier would be more severe.

Table 5 shows regressions for the subsamples of scholars with the highest and lowest impact in our sample, i.e., in the treated and control groups. The distinction is based on the citation stock divided by the publication stock in the year 2010. We chose the highest and lowest 25% percentile to have enough observations in each subsample for a credible regression analysis. The subsamples of the top and less impactful scholars contain an almost equal number of observations for scholars in the treatment and control groups which makes us confident that we are showing a meaningful comparison.<sup>19</sup>

The results show that the top scholars are more affected by the restricted access to information than the average researchers (compared to results in Table 4). When focusing on the bottom of the impact distribution, we find a smaller decline in co-author weighted publication outcome and no significant effect on the (already small) impact. More specifically we find that the average treated top researcher loses 39.5% of her co-author weighted publications and 37.5% of her co-author weighted citations. On the other hand, the average treated scholar in the lowest impact group only loses 20% of her co-author weighted publications and experiences no significant decline in her co-author weighted citations.<sup>20</sup>

Table 5 about here

University's status may also play a role. It is expectable that top institutions might benefit from legalized access to Google services. We, therefore, identify treated scholars affiliated with the 39 universities within "Project 985" and the 112 universities within "Project 211", which are both

21

<sup>19</sup> There are 281 treated scholars and 180 control scholars in the group of the top 25%. The group of the less impactful 25% includes 293 treated and 303 control scholars.

<sup>&</sup>lt;sup>20</sup> The parallel assumption holds for this subsample. Results are available upon request.

nationwide projects aiming at creating elite universities, especially in terms of research output (Zhang, Patton, and Kenney, 2013). We study whether these scholars, who might be expected to enjoy superior access to Google services through VPNs with the approval of the central government, are still negatively affected by the shock. As reported in Figures 2 and 3 in the Appendix, we find that both groups of treated scholars are equally negatively affected.

#### Robustness checks

Our results are robust to an estimation without fixed effects and to an estimation that includes control variables (see Tables 6a and 6b which show robustness for the full sample (Table 6a) and the subsample of those that have foreign co-authors (Table 6b)). Furthermore, we present matched sample regressions that account for differences in scientists' productivity before Google's exit from China (see Table 7). The results are presented in the Appendix.

We, further, investigated whether the additional local internet restrictions in the form of local web filters at the level of the province matter (Kong et al., 2022; Xu, Xuan, and Zheng, 2011). One could imagine that scientists in provinces with local filtering devices have more difficulty circumventing the GFC to access Google to search for information after 2010. We did not find a different impact of the withdrawal of Google's services in provinces with local filtering, which affects 22% of our observations, and without local filtering. This result may be explained by the fact that only a minority of scientists try to circumvent the GFC (Lu et al., 2017) perhaps also due to the high risk of penalties.<sup>21</sup> The results are available upon request.

<sup>-</sup>

Penalties for VPN usage start from as low as 100 CNY fines but can go up to 5 years in jail (see, for example, Hawkins, 2023, or Haas, 2017).

#### 6. Discussion

#### Summary

Knowledge and information are indispensable inputs for the knowledge production function (Stephan and Levin, 1992; Ding et al., 2010). With the increasing complexity and multidisciplinarity of science over time (Jones, 2009; Wuchty, Jones, and Uzzi, 2007), access to information is of utmost importance for scientists aiming to contribute to the research frontier (Furman and Stern, 2011; McCabe and Snyder, 2015; Waldinger, 2016; Berkes and Nencka, 2019; Mueller-Langer, Scheufen, and Waelbroeck, 2020; Furman, Jensen, and Murray, 2012; Biasi and Moser, 2021; European Commission, 2012).

In this paper, we employ Google's withdrawal from China in 2010 as an event that allows testing the impact of increased barriers to access information on scientists' publication output and impact. Google's search engine was a major channel for scholars located in China to obtain foreign information so that its sudden withdrawal severely hampered the ability of scientists to access the knowledge frontier (Qiu, 2010). Our results from DiD analyses that compare scholars in the field of economics located in China to a culturally, economically, and geographically close control group show that publication output dropped by 25% and by 28% if weighted by coauthors. In addition, publication impact measured through co-author weighted citations dropped by 30% and citations per publication dropped by 29%. These results contribute to our understanding of the determinants of knowledge creation (Stephan and Levin, 1992; Stephan, 1996, for an overview) and more specifically of the role of information and communication technology in knowledge creation (Agrawal and Goldfarb, 2008; Ding et al., 2010). While prior studies have shown that access to network technology eases information accessibility and

facilitates the knowledge production of scientists (Agrawal and Goldfarb, 2008; Ding et al., 2010), we complement prior findings and provide evidence for the importance of Google's services for science production in economics.

By providing evidence for the effect of a negative shock of information availability to assess the effects on science production in economics, we contribute to recent literature that focuses on the knowledge creation effect of positive information shocks such as the availability of access to libraries (Berkes and Nencka, 2019; Furman, Jensen, and Murray, 2012; Biasi and Moser, 2021), of research resources (Furman and Stern, 2011) and of online access to scientific journals (McCabe and Snyder, 2015; Mueller-Langer, Scheufen, and Waelbroeck, 2020). Our findings confirm that reactions to a positive and negative shock are not symmetric. For a positive shock, it takes time for the knowledge production function of the majority of the scientists to adjust (e.g. Panel A and B of Figure 8 in Furman et al., 2021, for the effect of increased knowledge access through the United States Patent and Trademark Library systems on local patenting: it takes some time until the full benefits for local patenting realize). The effect of a negative shock, on the contrary, is expected to occur immediately as an existing knowledge production process is suddenly interrupted as observed in our analysis: the effect of the negative shock kicks in immediately, and fades out over time, in stark contrast to the delayed reactions to a positive shock.

We propose that the underlying mechanism of this decline is information accessibility and test this hypothesis further by showing that the productivity decline is smaller for scientists who can leverage their foreign network to access information. Here, the number of publications decreases by 16.5% and co-author weighted publications by 20%. In terms of quality, co-author weighted citations dropped by 22% and citations per publication dropped by 23%. The finding

that scholars can use their interpersonal networks as a channel for knowledge access (Singh, 2005; Mohnen, 2022) contributes to the large literature on the positive effects of academic networks (e.g. Beaver and Rosen, 1978; Wuchty, Jones, and Uzzi, 2007; Greene, 2007; Fanelli and Lariviere, 2016) and, in particular, on informal collaboration between researchers (Laband and Tollison, 2000; Brown, 2005; Rose and George, 2021). We add by providing suggestive evidence that co-author networks facilitate access to knowledge beyond joined projects which leads to a lower drop in scientific productivity and citations in the presence of an information shock. Further results show that especially the top scholars located in China are affected in terms of their output and impact. The decline in top scholars' citations likely reflects a lack of novelty caused by access barriers to the novel frontier. 22,23 Losing touch with the research frontier can lead to a persistent lag behind foreign peers with potentially harmful implications for economic growth (Griliches, 1992; Jaffe, 1989) because the more novel discoveries have a higher chance to have an impact on technology development (Veugelers and Wang, 2019). It is worth mentioning the extreme relevance that citations have with respect to labor market outcomes (Hamermesh and Pfann, 2012; Ellison, 2013), especially for low-ranked departments (Gibson, Anderson, and Tressler, 2017). Leveraging the recent finding by Koffi (2021), who shows that fewer citations have a negative effect on authors' future work, our results, especially for top researchers, are even more relevant for the future of scientists in China.

\_

<sup>22</sup> The number of backward citations that are less than three years old drops for both treated and control groups from the pre- to the post-shock period, but the drop for the treated group is statistically larger than for the control group. Similar results are found when comparing the number of backward citations that are less than two, four, and five years old. In addition, when comparing the number of backward citations that are more than two, three, four, and five years old, we find that these increases are stronger and more significant for the treated group.

<sup>&</sup>lt;sup>23</sup> The decline in citations to the treated scholars' work might be also explained by a decrease in the articles' visibility from the standpoint of other treated Chinese economists, i.e., the higher barriers to access information restrict the visibility of the treated articles such that the decline in citations might not be due to a decrease in quality, but, instead, to a decrease in visibility from a specific sample of scholars' point of view. Nevertheless, we argue that if this is true, the decreased visibility is likely to be negatively affecting both control and treated scholars' work alike.

# **Broader implications**

Our results also draw attention to the current influence of big tech firms, way beyond their commercial power (Khan, 2018; Petit and Teece, 2021; Igna and Venturini, 2023). While large companies existed before and despite the fact that societies developed regulations to protect consumers, competition, and the environment, big tech firms are powerful in new ways that derive from their control over digital technology that can grant or limit access to information, the most crucial resource of our fast-moving world (e.g. Yu, Liang, and Wu, 2021; Rikap and Lundvall, 2022; Igna and Venturini, 2023). In this position, big tech firms can also have a not neglectable influence on the creation of science, as we show using the example of economics.

The fact that Google's withdrawal from China affected researchers affiliated to both top and less prestigious universities alike (see Figures 2 and 3 in the Appendix) demands a deeper reflection on the impact of big tech firms on a much wider variety of elements of our society including science and research.

# Limitations and future research

A limitation of the paper is that our results might not be generalizable to other fields of science. Economics is a scholarly discipline with a simple production function. For hard sciences, where next to information about the state of the art in the field, also specialized equipment is often essential, we could imagine that the effect of limited access to information has even larger effects on science production since also information about the latest advances in specialized equipment can be missing. In addition, due to a lack of information on the location of authors with multiple affiliations, we needed to drop these scientists. Similarly, due to a lack of information about the reasons for mobility of individual scientists, we also needed to drop those

scientists who changed their affiliation from one country to another from our sample. Ideally, we would have access to this information as our results might be biased toward the less successful scientists.

We also acknowledge the limitations related to our measure of funding. Bibliometric data on funding relies heavily on the authors' funding acknowledgments (Sugimoto and Larivière, 2023) and databases like Scopus and Web of Science are not able to present complete information (Liu, 2020). Nonetheless, we are encouraged by the fact that policies regarding grant acknowledgment vary significantly by country, and China, for example, has extremely strict policies in this regard (Sugimoto and Larivière, 2023, p. 96), alleviating, therefore, some of our concerns. This is also one of the main reasons we decide to study the field of economics.

We also acknowledge that our results may be specific to the context of China. Access to information is only one factor in the scientific production function and the entire academic and political environments are likely to matter as well. We expect that in an advanced academic environment, which is rich in material resources, the effects of limited access to knowledge may be somewhat smaller, while it matters more in less developed environments (Mueller-Langer Scheufen, and Waelbroeck, 2020).

Furthermore, we acknowledge that Google's withdrawal from China cannot be entirely separated from coincident incremental policy changes that may have had an additional effect on publications in economics. To the best of our knowledge, no major policy change with implications for publications has taken place during our time frame of study such as the new evaluation policy of 2020 that requires Chinese scholars to publish at least one-third of their research in Chinese journals (Liang et al., 2022). Nevertheless, we acknowledge that the Chinese

research landscape is in constant development (Piracha et al., 2022) with potential implications for our estimated effects.

Lastly, we acknowledge that our difference-in-difference setting with a country-wide shock can only rely on a "second best" type of control group. While in an ideal setting, we would observe treated and control scholars in the exact same conditions, this is by definition not possible for a country-wide shock. This is why we use a "second best" control group following Zheng and Wang (2020).

The extension of our analysis to other science fields and other political and academic contexts is hence a straightforward avenue for future research. In addition, future research could explore the effect of governmental initiatives to censor access to information for scientific productivity (Ritchie, Driscoll, and Maron, 2017).

# Acknowledgment

We would like to thank Benjamin Balsmeier and Bettina Peters for helpful comments. In addition, we would like to thank participants of the KU Leuven Research Retreat 2022, the 2022 EPIP Conference, the 9<sup>th</sup> ZEW/MaCCI Conference – INNOPAT, the 2022 RISE Workshop, the 16<sup>th</sup> Workshop on Organisation, Economics and Policy of Scientific Research (WOEPSR), the PDW on Innovation, Technology and R&D Management at the University of Essex, the Munich Summer Institute 2023, and the participants to the internal seminar at ESADE and Copenhagen Business School.

Data availability: We cannot share our dataset since Scopus is a commercial provider.

#### References

- Agrawal, A., & Goldfarb, A. (2008). Restructuring research: Communication costs and the democratization of university innovation. American Economic Review, 98(4), 1578-90.
- Aksnes, D. W., & Sivertsen, G. (2019). A criteria-based assessment of the coverage of Scopus and Web of Science. Journal of Data and Information Science, 4(1), 1-21.
- Allen, H., Cury, A., Gaston, T., Graf, C., Wakley, H., & Willis, M. (2019). What does better peer review look like? Underlying principles and recommendations for better practice. Learned Publishing, 32(2), 163-175.
- Arkhangelsky, Dmitry, Susan Athey, David A. Hirshberg, Guido W. Imbens, and Stefan Wager. 2021. Synthetic Difference-in-Differences. American Economic Review, 111(12): 4088-4118.
- Arts, S., & Fleming, L. (2018). Paradise of novelty—or loss of human capital? Exploring new fields and inventive output. Organization Science, 29(6), 1074-1092.
- Azar, O. H. (2007). The slowdown in first-response times of economics Journals: Can it be beneficial? Economic Inquiry, 45(1), 179–187.
- Azoulay, P., Furman, J. L., & Murray, F. (2015). Retractions. Review of Economics and Statistics, 97(5), 1118-1136.
- Baas, J., Schotten, M., Plume, A., Côté, G., & Karimi, R. (2020). Scopus as a curated, high-quality bibliometric data source for academic research in quantitative science studies. Quantitative Science Studies, 1(1), 377-386.
- Beaver, D. & Rosen, R. (1978). Studies in scientific collaboration part i. the professional origins of scientific co-Authorship. Scientometrics 1 (1), 65–84.
- Berkes, E., & Nencka, P. (2019, February). Novel ideas: the effects of Carnegie libraries on innovative activities. In: 2019 Meeting Papers (No. 1315). Society for Economic Dynamics.
- Biasi, B., & Moser, P. (2021). Effects of copyrights on science: Evidence from the WWII book republication program. American Economic Journal: Microeconomics, 13(4), 218-60.
- Björk, B. C., & Solomon, D. (2013). The publishing delay in scholarly peer-reviewed journals. Journal of Informetrics, 7(4), 914-923.

- Bosman, J., Mourik, I. V., Rasch, M., Sieverts, E., & Verhoeff, H. (2006). Scopus reviewed and compared: The coverage and functionality of the citation database Scopus, including comparisons with Web of Science and Google Scholar. Utrecht University Library.
- Brown, L.D. (2005). The importance of circulating and presenting manuscripts: evidence from the accounting literature. The Accounting Review 80 (1), 55–83.
- Card, D., & DellaVigna, S. (2013). Nine facts about top journals in economics. Journal of Economic literature, 51(1), 144-161.
- Cheng J (2010, June 29) Google stops Hong Kong auto-redirect as China plays hardball. ARS Technica.https://arstechnica.com/tech-policy/2010/06/google-tweaks-china-to-hong-kongredirect-same-results/.
- CNNIC (2011). Annual national surveys on search engines in China. Report, China Internet Network Information Center, Beijing, China.
- Cole, J. R., & Cole, S. (1972). The Ortega Hypothesis: Citation analysis suggests that only a few scientists contribute to scientific progress. Science, 178(4059), 368-375.
- Ding, W. W., Levin, S. G., Stephan, P. E., & Winkler, A. E. (2010). The impact of information technology on academic scientists' productivity and collaboration patterns. Management Science, 56(9), 1439-1461.
- Drummond, D. (2010). A new approach to China. Official Google blog. https://googleblog. blogspot.com/2010/03/new-approach-to-china-update.html. The Official Google Blog. Retrieved March 24, 2010.
- Eassom, H. (2016). Discoverability in China: Why Baidu Scholar is Good News for Researchers. https://www.wiley.com/network/researchers/promoting-your-article/discoverability-in-china-why-baidu-scholar-is-good-news-for-researchers
- Eil, D., & Rao, J. (2011). The good news-bad news effect: Asymmetric processing of objective information about yourself. American Economic Journal: Microeconomics, 3(2), 114–138.
- Ellison, G. (2013). How does the market use citation data? the hirsch index in economics. American Economic Journal: Applied Economics, 5(3):63–90.
- European Commission. (2012). Assessment of key competences in initial education and training: Policy Guidance accompanying the document communication from the commission

- rethinking education: Investing in skills for better socio-economic outcomes (Commission Staff Working Document).
- Fanelli D. & Larivière V. (2016). Researchers' individual publication rate has not increased in a century. PLoS One, 11, 1–12.
- Furman, J. L., & Stern, S. (2011). Climbing atop the shoulders of giants: The impact of institutions on cumulative research. American Economic Review, 101(5), 1933-63.
- Furman, J. L., Jensen, K., & Murray, F. (2012). Governing knowledge in the scientific community: Exploring the role of retractions in biomedicine. Research Policy, 41(2), 276-290.
- Furman, J. L., Nagler, M., & Watzinger, M. (2021). Disclosure and subsequent innovation: Evidence from the patent depository library program. American Economic Journal: Economic Policy, 13(4), 239-270.
- Gibson, J., Anderson, D. L., & Tressler, J. (2017). Citations or journal quality: which is rewarded more in the academic labor market?. Economic Inquiry, 55(4), 1945-1965.
- Greene M. (2007). The demise of the lone author. Nature. 450, 1165.
- Griliches, Z. (1992). The Search for R&D Spillovers. The Scandinavian Journal of Economics, 94, S29–S47. https://doi.org/10.2307/3440244
- Haas (2017, December 22). Man in China sentenced to five years' jail for running VPN. The Guardian. https://www.theguardian.com/world/2017/dec/22/man-in-china-sentenced-to-five-years-jail-for-running-vpn
- Hamermesh, D. S., & Pfann, G. A. (2012). Reputation and earnings: The roles of quality and quantity in academe. Economic Inquiry, 50(1), 1-16.
- Hawkins (2023, October 9). Chinese programmer ordered to pay 1m yuan for using virtual private network. The Guardian. https://www.theguardian.com/world/2023/oct/09/chinese-programmer-ordered-to-pay-1m-yuan-for-using-virtual-private-network
- Hainmueller, J. (2012). Entropy balancing for causal effects: A multivariate reweighting method to produce balanced samples in observational studies. Political analysis, 20(1), 25-46.
- Hemminger, B.M., Lu, D., Vaughan, K., & Adams, S.J. (2007). Information seeking behavior of academic scientists. Journal of the American Society for Information Science and Technology, 58(14), 2205–2225.

- Hottenrott, H., & Lawson, C. (2017). Fishing for complementarities: Research grants and research productivity. International Journal of Industrial Organization, 51, 1-38.
- Huisman, J., & Smits, J. (2017). Duration and quality of the peer review process: the author's perspective. Scientometrics, 113(1), 633-650.
- Hussinger, K., & Carvalho, J. N. (2022). The long-term effect of research grants on the scientific output of university professors. Industry and Innovation, 29(4), 463-487.
- Hussinger, K., & Pellens, M. (2019). Guilt by association: How scientific misconduct harms prior collaborators. Research Policy, 48(2), 516-530.
- Igna, I., & F. Venturini (2023). The determinants of AI innovation across European firms. Research Policy, 52, 104661.
- Jaffe, A. B. (1989). Real effects of academic research. The American Economic Review, 79(5), 957-970.
- Jennings (2010, January 28). China Internet users use VPN servers to cross firewall. Reuters. https://www.reuters.com/article/china-internet-idINTOE60P0A120100128
- Jiang, M. (2014). Search concentration, bias, and parochialism: A comparative study of Google, Baidu, and Jike's search results from China. Journal of communication, 64(6), 1088-1110.
- Jiang, M. (2014). The business and politics of search engines: A comparative study of Baidu and Google's search results of Internet events in China. New media & society, 16(2), 212-233.
- Jones, B. F. (2009). The burden of knowledge and the "death of the renaissance man": Is innovation getting harder? The Review of Economic Studies, 76(1), 283-317.
- Kawashima, H., & Tomizawa, H. (2015). Accuracy evaluation of Scopus Author ID based on the largest funding database in Japan. Scientometrics, 103(3), 1061-1071.
- Khan, L.M. (2018). Sources of Tech Platform Power. Georgetown Law Technology Review, 2.2., 325-334.
- Kim, E. H., Morse, A., & Zingales, L. (2009). Are elite universities losing their competitive edge? Journal of Financial Economics, 93(3), 353-381.
- Kluger, B. D. and Wyatt, S. B. 2004. Are judgment errors reflected in market prices and allocations? Experimental evidence based on the Monty Hall problem. Journal of Finance, 59, 969–997.

- Koffi, M. (2021). Innovative ideas and gender inequality (No. 35). Working Paper Series.
- Kong, D., Lin, C., Wei, L., & Zhang, J. (2022). Information accessibility and corporate innovation. Management Science, 68(11), 7837-7860.
- Kuhnen, C. M. (2015). Asymmetric learning from financial information. Journal of Finance, 70(5), 2029–2062.
- Laband, D.N. & Tollison, R.D. (2000). Intellectual collaboration. Journal of Political Economy, 108 (3), 632–661.
- Larivière, V., Gingras, Y., & Archambault, É. (2009). The decline in the concentration of citations, 1900–2007. Journal of the American Society for Information Science and Technology, 60(4), 858-862.
- Lau J (2010, July 9) A history of Google in China. Financial Times. http://ig-legacy.ft.com/content/faf86fbc-0009-11df-8626-00144feabdc0#axzz70OBntnFr.
- Laursen, K. (2012). Keep searching and you'll find: what do we know about variety creation through firms' search activities for innovation?. Industrial and Corporate Change, 21(5), 1181-1220.
- Liang, W., Gu, J., & Nyland, C. (2022). China's new research evaluation policy: Evidence from economics faculty of Elite Chinese universities. Research Policy, 51(1), 104407.
- Liu, W. (2020). Accuracy of funding information in Scopus: A comparative case study. Scientometrics, 124(1), 803-811.
- Lotka, A. J. (1926). The frequency distribution of scientific productivity. Journal of the Washington Academy of Sciences, 16(12), 317-323.
- Lu, Z., Li, Z., Yang, J., Xu, T., Zhai, E., Liu, Y., & Wilson, C. (2017, December). Accessing google scholar under extreme internet censorship: A legal avenue. In Proceedings of the 18th ACM/IFIP/USENIX Middleware Conference: Industrial Track (pp. 8-14).
- McCabe, M. J., & Snyder, C. M. (2015). Does online availability increase citations? Theory and evidence from a panel of economics and business journals. Review of Economics and Statistics, 97(1), 144-165.
- Merton, R. K. (1973). The sociology of science: Theoretical and empirical investigations. University of Chicago press.
- Michels, C. & Fu, J.-Y. (2014). Systematic analysis of coverage and usage of conference proceedings in web of science. Scientometrics, 100, 307-327.

- Mohnen, M. (2022). Stars and brokers: Knowledge spillovers among medical scientists. Management Science, 68(4), 2513-2532.
- Mokyr, J. (2002). The Gifts of Athena: Historical Origins of the Knowledge Economy.

  Princeton: Princeton University Press.

  https://doiorg.proxy.bnl.lu/10.1515/9781400829439
- Mueller-Langer, F., Scheufen, M., & Waelbroeck, P. (2020). Does online access promote research in developing countries? Empirical evidence from article-level data. Research Policy, 49(2), 103886.
- Oettl, A. (2012). Reconceptualizing stars: scientist helpfulness and peer performance. Management Science, 58 (6), 1122–1140.
- Partha, D., & David, P. A. (1994). Toward a new economics of science. Research Policy, 23(5), 487-521.
- Petit, N., & Teece, D. J. (2021). Innovating big tech firms and competition policy: Favoring dynamic over static competition. Industrial and Corporate Change, 30, 1168–1198.
- Piracha, M., Tani, M., Zimmermann, K. F., & Zhang, Y. (2022). Higher education expansion and the rise of China in economics research. China Economic Review, 101813.
- Price, D. J. D. S. (1963). Little science, big science. Columbia University Press.
- Qiu, J. (2010). A land without Google? A survey by Nature reveals how Chinese scientists could be affected by the stand-off between their government and the search-engine giant. Nature, 463(7284), 1012-1014.
- Quinn (2012, November 9). Google services blocked in China. The Guardian. https://www.theguardian.com/technology/2012/nov/09/google-services-blocked-chinagmail#:~:text=Google%20has%20said%20that%20said,generation%20of%20leaders%20got%20underway.
- Rikap, C., & Lundvall, B. Å. (2022). Big tech, knowledge predation and the implications for development. Innovation and Development, 12(3), 389-416.
- Ritchie, E. G., Driscoll, D. A., & Maron, M. (2017). Science censorship is a global issue. Nature, 542(7640), 165-165.
- Roberts (2014, June 4). Google blocked as China beefs up security on Tiananmen's 25th anniversary. Bloomberg. https://www.bloomberg.com/news/articles/2014-06-03/china-

- blocks-google-in-a-crackdown-on-tiananmens-25th-anniversary?embedded-checkout=true.
- Rose, M.E., & George, C.-P. (2021). What 5,000 acknowledgements tell us about informal collaboration in financial economics. Research Policy, 50,104236.
- Salter, A. J., & Martin, B. R. (2001). The economic benefits of publicly funded basic research: a critical review. Research Policy, 30(3), 509-532.
- Singh, J. (2005). Collaborative networks as determinants of knowledge diffusion patterns. Management Science, 51(5), 756-770.
- Solomon, D., & Björk, B. (2012). Publication fees in open access publishing: Sources of funding and factors influencing choice of journal. Journal of the American Society for Information Science and Technology, 63(1), 98–107.
- Stephan, P. E. (1996). The economics of science. Journal of Economic Literature, 34(3), 1199-1235.
- Stephan, P. E., & Levin, S. G. (1992). Striking the mother lode in science: The importance of age, place, and time. Oxford University Press, USA.
- Sugimoto, C. & Larivière, V. (2023). Equity for Women in Science: Dismantling Systemic Barriers to Advancement. Cambridge, MA and London, England: Harvard University Press. https://doi-org.proxy.bnl.lu/10.4159/9780674292918
- The Official Google Search Blog (2012). Better search in Mainland China. (May 31), https://search.googleblog.com/2012/05/better-search-in-mainland-china.html.
- Thompson C (2006) Google's China problem, the power of information. New York Times (April 23), https://www.nytimes.com/2006/04/23/magazine/googles-china-problem-and-chinas-googleproblem.html.
- Veugelers, R., & Wang, J. (2019). Scientific novelty and technological impact. Research Policy, 48(6), 1362-1372.
- Wagner, S., Hoisl, K., & Thoma, G. (2014). Overcoming localization of knowledge—The role of professional service firms. Strategic Management Journal, 35(11), 1671-1688.
- Waldinger, F. (2016). Bombs, brains, and science: The role of human and physical capital for the creation of scientific knowledge. Review of Economics and Statistics, 98(5), 811-831.
- Wang, K., Yu, X., & Zhang, B. (2020). Panda games: corporate disclosure in the eclipse of search. Kelley School of Business Research Paper, (18-2).

- Wilson K, Ramos Y, Harvey D (2007) Google in China, Case Studies in Ethics (The Kenan Institute for Ethics, Duke University, Durham, NC).
- Winkler, A. E., Levin, S. G., & Stephan, P. E. (2010). The diffusion of IT in higher education: Publishing productivity of academic life scientists. Economics of Innovation and New Technology, 19(5), 481-503.
- Wuchty, S., Jones, B. F., & Uzzi, B. (2007). The increasing dominance of teams in production of knowledge. Science, 316(5827), 1036-1039.
- Xu, Y., Xuan, Y., & Zheng, G. (2021). Internet searching and stock price crash risk: Evidence from a quasi-natural experiment. Journal of Financial Economics, 141(1), 255–275.
- Yi, S. (2014, August 19). Frustrated Chinese web users bemoan Baidu and pine for the days of Google. Quartz. https://qz.com/239810/frustrated-chinese-web-users-bemoan-baidu-and-pinefor-the-days-of-google/.
- Yu, Z., Liang, Z., & Wu, P. (2021). How data shape actor relations in artificial intelligence innovation systems: an empirical observation from China. Industrial and Corporate Change, 30 (1), 251–267.
- Zhang, H., Patton, D., & Kenney, M. (2013). Building global-class universities: Assessing the impact of the 985 Project. Research Policy, 42(3), 765-775.
- Zheng, Y., & Wang, Q. (2020). Shadow of the great firewall: The impact of Google blockade on innovation in China. Strategic Management Journal, 41(12), 2234-2260.

## **Appendix**

We present several robustness checks in this Appendix. The tables below show robustness checks for alternative specifications of equation (1). Tables 6a and 6b show regression models without fixed effects and including control variables when the treated group of scholars does and does not have foreign co-authors, respectively. It appears that our main effect is robust against these different specifications of our model.

A surprising effect is that we find a U-shaped effect of career age, while typically an inverse U-shape is found. This is driven by the first publication year of our authors in which they have a high publication rate. If the first year of publication is excluded, we find the typical pattern of an increase in publications which at some age peaks and declines.

Tables 6a and 6b about here

Table 7 shows robustness for a matched sample. We use nearest neighbor matching on authors' citations stock, co-author weighted citations stock, publications stock, co-author weighted publications stock, and funding stock as of 2010. We have matched 665 treated scholars to their most comparable peers in the control group. The 665 treated scholars and their matched controls are observed on average in 7.62 years which leads to a total sample of 10,131 scientist-year observations. The matched sample is balanced in terms of the matching criteria and the results are in line with the main findings of Table 3. The average treated researcher, in fact, loses 31% and 36.5% of her co-author weighted publications and citations, respectively.<sup>24</sup>

Table 7 about here

<sup>&</sup>lt;sup>24</sup> The parallel trend assumption holds for the matched sample. Results are available upon request.

Tables 8 and 9 report the results when using a synthetic DiD (Arkhangelsky et al., 2021) and an entropy balancing approach (Hainmueller, 2012), respectively. We use career age, funding stock, publication stock, and citations over publications stock to define the balancing.

Tables 8 and 9 about here

The Figures below show similarity in the effect of the shock on treated scholars affiliated with both top and less renowned universities.

Figures 2 and 3 about here

## **Tables**

Table 1: Descriptive statistics

				Treated scholars				Control scholars						
	Time	Variable	n	mean	sd	median	min	max	n	mean	sd	median	min	max
1	Pre-2010	number of publications	2789	0.60	0.72	0.00	0.00	5.00	3069	0.48	0.67	0.00	0.00	4.00
2	Pre-2010	fractional publications	2789	0.26	0.35	0.00	0.00	2.00	3069	0.23	0.36	0.00	0.00	2.00
3	Pre-2010	number of citations	2789	16.42	33.34	0.00	0.00	274.00	3069	8.42	21.57	0.00	0.00	203.00
4	Pre-2010	fractional citations	2789	6.44	13.49	0.00	0.00	106.00	3069	3.68	9.50	0.00	0.00	103.00
5	Pre-2010	citations per publication	2789	13.47	26.30	0.00	0.00	177.00	3069	7.29	19.00	0.00	0.00	177.00
6	Post-2010	number of publications	5864	0.48	0.76	0.00	0.00	5.00	5028	0.50	0.72	0.00	0.00	5.00
7	Post-2010	fractional publications	5864	0.19	0.32	0.00	0.00	2.00	5028	0.23	0.36	0.00	0.00	2.00
8	Post-2010	number of citations	5864	10.30	26.00	0.00	0.00	265.00	5028	6.46	18.02	0.00	0.00	213.00
9	Post-2010	fractional citations	5864	3.61	9.29	0.00	0.00	97.00	5028	2.75	7.89	0.00	0.00	97.00
10	Post-2010	citations per publication	5864	7.72	18.66	0.00	0.00	170.00	5028	5.43	15.37	0.00	0.00	177.00

Notes: Number of treated scholars: 1,141; number of control scholars: 1,004. Treated scholars refers to scholars only affiliated in China.

Table 2: Parallel trends

Dependent Variables:	number of publications	fractional publications	number of citations	fractional citations	citations per publication
Model:	(1)	(2)	(3)	(4)	(5)
Variables					
treat × 2007	0.0817	0.1026	-0.1085	-0.1186	-0.1012
treat × 2007	(0.1074)	(0.1178)	(0.1818)	(0.1902)	(0.1785)
treat × 2008	0.0370	-0.0149	0.0199	-0.0093	0.0587
ireat ^ 2006	(0.0922)	(0.1016)	(0.1675)	(0.1684)	(0.1685)
treat × 2009	-0.0784	-0.0398	-0.0732	-0.0373	-0.0508
ileat ^ 2009	(0.0820)	(0.0928)	(0.1505)	(0.1506)	(0.1475)
treat × 2011	-0.3425***	-0.3113***	-0.4618***	-0.4344***	-0.4680***
treat × 2011	(0.0817)	(0.0907)	(0.1429)	(0.1476)	(0.1445)
4 4 3 2012	-0.3858***	-0.4217***	-0.3192**	-0.4343***	-0.3692**
treat × 2012	(0.0867)	(0.0948)	(0.1505)	(0.1500)	(0.1511)
44 × 2012	-0.2481***	-0.2895***	-0.3265**	-0.3918**	-0.3535**
treat $\times$ 2013	(0.0907)	(0.0988)	(0.1541)	(0.1586)	(0.1550)
4 4 4 2014	-0.4082***	-0.5284***	-0.2537	-0.4975***	-0.3062*
treat $\times$ 2014	(0.0970)	(0.1050)	(0.1823)	(0.1844)	(0.1822)
4 4 4 2015	-0.2086**	-0.2041*	-0.3531**	-0.4597**	-0.4845***
treat × 2015	(0.0961)	(0.1058)	(0.1730)	(0.1795)	(0.1733)
44 × 2016	-0.2090**	-0.3234***	-0.0135	-0.0693	-0.0848
treat × 2016	(0.1002)	(0.1085)	(0.1876)	(0.1843)	(0.1799)
2017	-0.1083	-0.1467	0.0249	-0.1194	-0.1766
treat $\times$ 2017	(0.1049)	(0.1142)	(0.2147)	(0.2081)	(0.1969)
Fixed-effects					
Author	Yes	Yes	Yes	Yes	Yes
Year	Yes	Yes	Yes	Yes	Yes
Fit statistics					
Observations	16,444	16,444	16,159	16,159	16,159
Squared Correlation	0.25931	0.26549	0.27743	0.26888	0.27172
Pseudo R <sup>2</sup>	0.12860	0.11977	0.35738	0.33675	0.33729
BIC	47,842.0	36,031.8	373,062.6	170,670.2	309,882.0

Poisson regression with standard errors clustered at the author level. Treated scholars refers to scholars only affiliated in China.

Table 3: Main results

Dependent Variables: Model:	number of publications	fractional publications	number of citations	fractional citations	citations per publication
Model:	(1)	(2)	(3)	(4)	(5)
Variables treat × post	-0.2868***	-0.3306***	-0.2670***	-0.3570***	-0.3422***
	(0.0494)	(0.0536)	(0.0880)	(0.0885)	(0.0892)
Fixed-effects					_
Author	Yes	Yes	Yes	Yes	Yes
Year	Yes	Yes	Yes	Yes	Yes
Fit statistics					
Observations	16,444	16,444	16,159	16,159	16,159
Squared Correlation	0.25799	0.26416	0.27542	0.26762	0.27007
Pseudo R <sup>2</sup>	0.12815	0.11933	0.35654	0.33611	0.33669
BIC	47,768.6	35,952.2	373,439.7	170,730.2	310,057.0

Poisson regression with standard errors clustered at the author level. Treated scholars refers to scholars only affiliated in China.

Table 4: Scholars located in China with foreign co-authors versus the control group

Dependent Variables: Model:	number of publications (1)	fractional publications (2)	number of citations (3)	fractional citations (4)	citations per publication (5)
Variables treat × post	-0.1796***	-0.2244***	-0.1671*	-0.2503***	-0.2653***
	(0.0528)	(0.0581)	(0.0931)	(0.0945)	(0.0934)
Fixed-effects					
Author	Yes	Yes	Yes	Yes	Yes
Year	Yes	Yes	Yes	Yes	Yes
Fit statistics					
Observations	14,057	14,057	13,834	13,834	13,834
Squared Correlation	0.25920	0.26454	0.26883	0.25192	0.26434
Pseudo R <sup>2</sup>	0.12726	0.11747	0.35050	0.32541	0.33081
BIC	40,437.8	29,979.5	326,050.9	145,757.4	268,703.7

Poisson regression with standard errors clustered at the author level. Treated scholars refers to scholars only affiliated in China with foreign co-authors.

Table 5: Top scholars and less impactful scholars

		top 25	% scholars				less in	npactful 25% s	cholars	
Dependent Variables:	number of publications	fractional publications	number of citations	fractional citations	citations per publication	number of publications	fractional publications	number of citations	fractional citations	citations per publication
Model:	(1)	(2)	(3)	(4)	(5)	(6)	(7)	(8)	(9)	(10)
Variables										
$treat \times post$	-0.4205***	-0.5033***	-0.3273**	-0.4677***	-0.3399**	-0.1121	-0.2225**	0.3489*	0.2346	0.0902
	(0.1131)	(0.1279)	(0.1535)	(0.1571)	(0.1557)	(0.0953)	(0.1051)	(0.1886)	(0.1866)	(0.1872)
Fixed-effects										
Author	Yes	Yes	Yes	Yes	Yes	Yes	Yes	Yes	Yes	Yes
Year Fit statistics	Yes	Yes	Yes	Yes	Yes	Yes	Yes	Yes	Yes	Yes
Observations	3,439	3,439	3,439	3,439	3,439	4,599	4,599	4,430	4,430	4,430
Squared Correlation	0.28520	0.27909	0.25743	0.26856	0.25702	0.23239	0.23708	0.30331	0.25639	0.28599
Pseudo R <sup>2</sup>	0.13515	0.11943	0.28715	0.29228	0.27304	0.11335	0.10786	0.37725	0.31569	0.33782
BIC	9,199.2	6,579.4	142,229	58,733.1	121,426.3	12,442.2	9,462.1	47,370.0	24,679.0	40,250.8

Poisson regression with standard errors clustered at the author level. Treated scholars refers to scholars only affiliated in China.

Number of top 25% treated scholars: 281. Number of top 25% control scholars: 180. Number of less impactful 25% treated scholars: 293.

Number of less impactful 25% control scholars: 303.

Table 6a: Robustness checks I – Full sample

Dependent Variable	es: number	of publications	fractiona	al publications	number	of citations	fractiona	l citations	citations per	publication
Model:	(1)	(2)	(3)	(4)	(5)	(6)	(7)	(8)	(9)	(10)
Variables										
(Intercept)	-0.7280***	-0.3617***	-1.465***	-1.079***	2.131***	2.697***	1.303***	1.885***	1.987***	2.640***
	(0.0260)	(0.0364)	(0.0376)	(0.0535)	(0.0062)	(0.0083)	(0.0094)	(0.0128)	(0.0067)	(0.0089)
treat	0.2223***	-0.0016	0.1214**	-0.1077**	0.6676***	0.3733***	0.5590***	0.2580***	0.6133***	0.3145***
	(0.0356)	(0.0365)	(0.0528)	(0.0541)	(0.0078)	(0.0079)	(0.0120)	(0.0123)	(0.0084)	(0.0086)
post	0.0443	0.1344***	-0.0110	0.1052**	-0.2652***	-0.0499***	-0.2911***	-0.0520***	-0.2953***	-0.0176*
	(0.0327)	(0.0357)	(0.0478)	(0.0525)	(0.0083)	(0.0091)	(0.0127)	(0.0139)	(0.0090)	(0.0099)
treat $\times$ post	-0.2764***	-0.3173***	-0.3320***	-0.3705***	-0.2011***	-0.2453***	-0.2878***	-0.3392***	-0.2616***	-
		(0.04.54)		(0.0.50.5)		(0.040 <del>=</del> )		(0.04.5 <del>=</del> )		0.2483***
founding stools	(0.0449)	(0.0461)	(0.0677)	(0.0693)	(0.0104)	(0.0107)	(0.0162)	(0.0167)	(0.0114)	(0.0117)
funding stock		0.2323***		0.2275***		0.2518***		0.2522***		0.2242***
		(0.0038)		(0.0062)		(0.0008)		(0.0013)		(0.0010)
career age		-0.1465***		-0.1499***		-0.2136***		-0.2162***		-0.2407***
		(0.0089)		(0.0135)		(0.0021)		(0.0033)		(0.0023)
career age square		0.0068***		0.0067***		0.0093***		0.0091***		0.0103***
<b>T</b>		(0.0005)		(0.0007)		(0.0001)		(0.0002)		(0.0001)
Fit statistics	16 770	16510	46.550	16710	16.770	16.710	4.6.550	16.740	16770	16.510
Observations	16,750	16,749	16,750	16,749	16,750	16,749	16,750	16,749	16,750	16,749
Squared Correlation	0.00366	0.04209	0.00625	0.03209	0.01801	0.02889	0.01547	0.02353	0.01856	0.02831
Pseudo R <sup>2</sup>	0.00195	0.06820	0.00328	0.04751	0.03144	0.13730	0.02548	0.11974	0.03037	0.10373
BIC			17,516.2	16,769.3					432,936.5	
DIC	31,420.1	29,365.3	17,310.2	10,/09.3	543,145.3	483,797.9	225,449.7	203,668.6	432,930.3	400,198.8

Poisson regression with standard errors clustered at the author level. Treated scholars refers to scholars only affiliated in China.

Table 6b: Robustness checks II – Treated scholars with foreign co-authors

Dependent Variables:	number of p	ublications	fractional	publications	number	of citations	fraction	al citations	citations pe	r publication
Model:	(1)	(2)	(3)	(4)	(5)	(6)	(7)	(8)	(9)	(10)
Variables										
(Intercept)	-0.7280***	-0.3897***	-1.465***	-1.118***	2.131***	2.692***	1.303***	1.864***	1.987***	2.628***
	(0.0260)	(0.0376)	(0.0376)	(0.0557)	(0.0062)	(0.0086)	(0.0094)	(0.0133)	(0.0067)	(0.0092)
treat	0.2001***	0.0081	0.0295	-0.1676***	0.7011***	0.4446***	0.5243***	0.2639***	0.6452***	0.3873***
	(0.0393)	(0.0399)	(0.0597)	(0.0607)	(0.0083)	(0.0084)	(0.0131)	(0.0133)	(0.0090)	(0.0092)
post	0.0443	0.1295***	-0.0110	0.0923*	-0.2652***	-0.0408***	-0.2911***	-0.0551***	-0.2953***	-0.0132
	(0.0327)	(0.0359)	(0.0478)	(0.0529)	(0.0083)	(0.0091)	(0.0127)	(0.0140)	(0.0090)	(0.0100)
treat × post	-0.1304***	-0.2283***	-0.1810**	-0.2848***	-0.0724***	-0.1647***	-0.1421***	-0.2477***	-0.1632***	-0.1931***
0 11 1	(0.0487)	(0.0499)	(0.0751)	(0.0769)	(0.0109)	(0.0112)	(0.0174)	(0.0179)	(0.0120)	(0.0123)
funding stock		0.2225***		0.2227***		0.2373***		0.2402***		0.2099***
		(0.0040)		(0.0066)		(0.0008)		(0.0014)		(0.0011)
career age		-0.1349***		-0.1355***		-0.2085***		-0.2065***		-0.2334***
		(0.0094)		(0.0144)		(0.0022)		(0.0036)		(0.0025)
career age square		0.0062***		0.0060***		0.0089***		0.0086***		0.0099***
		(0.0005)		(0.0007)		(0.0001)		(0.0002)		(0.0001)
Fit statistics										
Observations	14,285	14,285	14,285	14,285	14,285	14,285	14,285	14,285	14,285	14,285
Squared Correlation	0.00212	0.04159	0.00217	0.02904	0.02031	0.03209	0.01272	0.02310	0.01896	0.02995
Pseudo R <sup>2</sup>	0.00116	0.06412	0.00114	0.04476	0.03631	0.13435	0.02152	0.11062	0.03167	0.09926
BIC	27,309.5	25,619.2	15,034.7	14,408.6	468,123.7	420,532.1	190,901.5	173,551.7	372,032.2	346,094.3

Poisson regression with standard errors clustered at the author level. Treated scholars refers to scholars only affiliated in China with foreign co-authors.

Table 7: Matched sample

Dependent Variables: Model:	number of publications (1)	fractional publications (2)	number of citations (3)	fractional citations (4)	citations per publication (5)
Variables treat × post	-0.3079***	-0.3714***	-0.3053**	-0.4558***	-0.3497***
	(0.0685)	(0.0755)	(0.1307)	(0.1313)	(0.1318)
Fixed-effects					
Author	Yes	Yes	Yes	Yes	Yes
Year	Yes	Yes	Yes	Yes	Yes
Fit statistics					
Observations	10,131	10,131	9,912	9,912	9,912
Squared Correlation	0.24099	0.24957	0.23580	0.24758	0.24018
Pseudo R <sup>2</sup>	0.11937	0.11694	0.33497	0.32342	0.32148
BIC	27,709.5	21,011.3	203,283.4	94,016.7	175,067.2

Poisson regression with standard errors clustered at the author level. Treated scholars refers to scholars only affiliated in China. 665 pairs of matched scholars.

Table 8: synthetic DiD results

Dependent variable	ATT	se	t	P >  t	95% confide	ence interval
Number of publications	-0.10412	0.01536	-6.78	0.000	-0.13423	-0.07401
Fractional publications	-0.03706	0.00836	-4.44	0.000	-0.05343	-0.02068
Number of citations	-1.98438	0.65555	-3.03	0.002	-3.26923	-0.69953
Fractional citations	-0.77467	0.27070	-2.86	0.004	-1.30523	-0.24411
Citations per publication	-1.26016	0.57935	-2.18	0.030	-2.39567	-0.12465

Table 9: Entropy-balancing results

Dependent Variables	number of publications	fractional publications	number of citations	fractional citations	citations per publication
Model:	(1)	(2)	(3)	(4)	(5)
Variables					
$treat \times post$	-0.299*** (0.090)	-0.270** (0.132)	-0.426*** (0.020)	-0.440*** (0.030)	-0.283*** (0.022)
Fixed-effects		,	,		, ,
Author	Yes	Yes	Yes	Yes	Yes
Year	Yes	Yes	Yes	Yes	Yes
Fit statistics					
Observations	16174	16174	15890	15890	15890
Log likelihood	-3041.337	-1582.674	-49486.628	-21196.999	-40383.314
Prob>chi2	0.000	0.000	0.000	0.000	0.000

Notes: Clustered standard errors at the author level in parentheses. Significance levels: \*\*\*: 0.01, \*\*: 0.05, \*: 0.1. Poisson regression with standard errors clustered at the author level.

Figure 1: Descriptive evidence

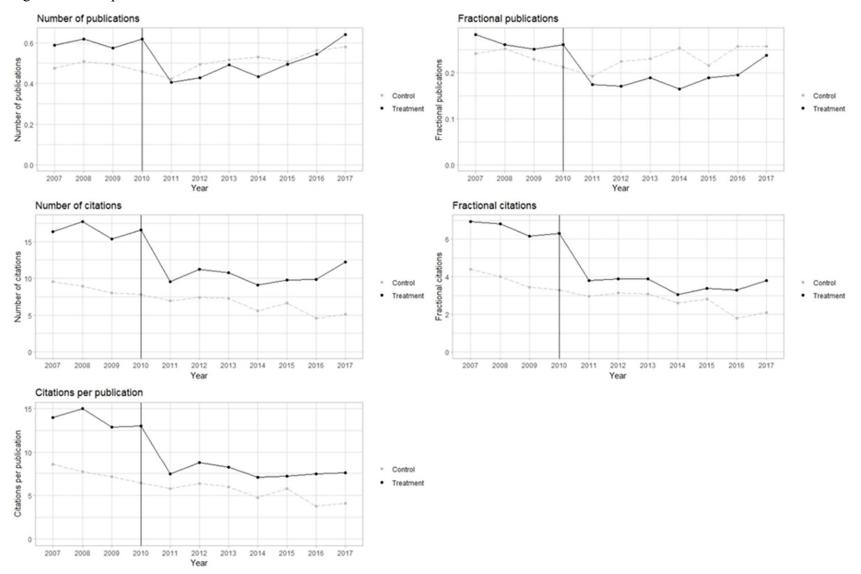


Figure 2: Parallel trends for top universities' scholars vs control group

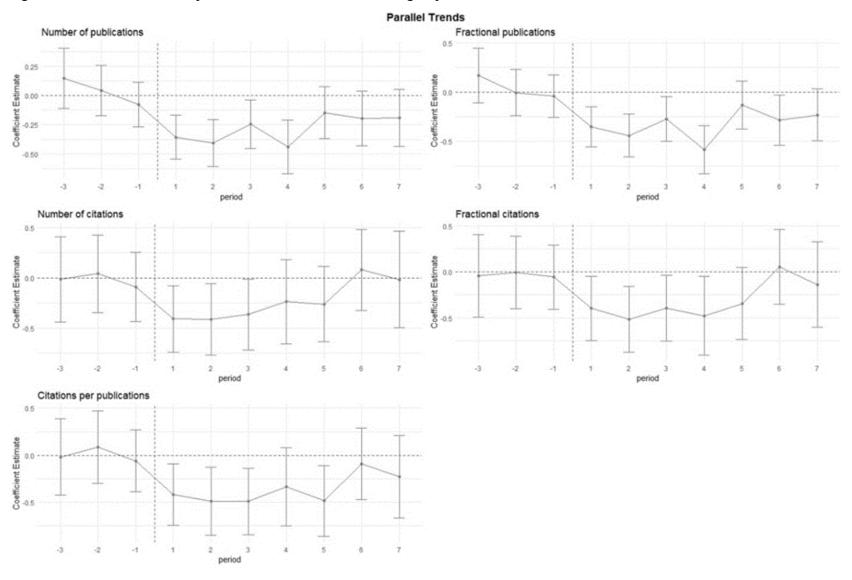
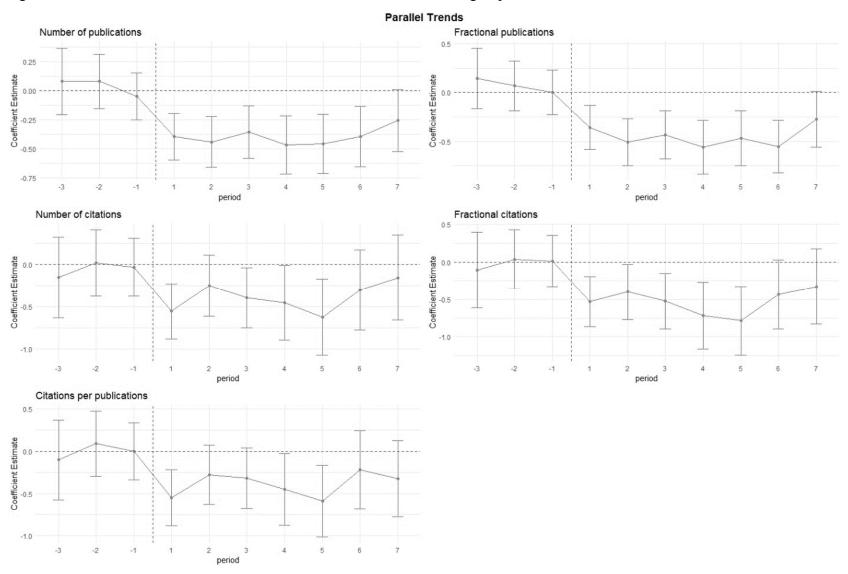


Figure 3: Parallel trend for less renowned universities' scholars vs control group





Download ZEW Discussion Papers:

https://www.zew.de/en/publications/zew-discussion-papers

or see:

https://www.ssrn.com/link/ZEW-Ctr-Euro-Econ-Research.html https://ideas.repec.org/s/zbw/zewdip.html



## ZEW – Leibniz-Zentrum für Europäische Wirtschaftsforschung GmbH Mannheim

ZEW – Leibniz Centre for European Economic Research

L 7,1 · 68161 Mannheim · Germany Phone +49 621 1235-01 info@zew.de · zew.de

Discussion Papers are intended to make results of ZEW research promptly available to other economists in order to encourage discussion and suggestions for revisions. The authors are solely responsible for the contents which do not necessarily represent the opinion of the ZEW.